



TEST REPORT

Report No.: B7134.01-501-47

Rendered to:

DECEUNINCK NORTH AMERICA, LLC Monroe, Ohio

PRODUCT TYPE: PVC Single Hung Window **SERIES/MODEL**: 143.095 SH-016 (Modified)

SPECIFICATIONS:

AAMA/WDMA/CSA 101/I.S.2/A440-05, Standard/Specification for Windows, Doors, and Unit Skylights.

	Summary of Results		
Title	Test Specimen #1	Test Specimen #2	
AAMA/WDMA/CSA	H-C30 1422 x 2311	H-C50 1016 x 1600*	
101/I.S.2/A440-05 Rating	(56 x 91)	(40 x 63*)	
Design Pressure	±1440 Pa (±30.08 psf)	±2880 Pa (±60.15 psf)	
Air Infiltration	$0.4 \text{ L/s/m}^2 (0.08 \text{ cfm/ft}^2)$	N/A	
Water Penetration Resistance Test Pressure	290 Pa (6.06 psf)	360 Pa (7.52 psf)	

Test Completion Date: 02/16/2012

Reference must be made to Report No. B7134.01-501-47, dated 03/26/12 for complete test specimen description and detailed test results.



Page 1 of 9

1.0 Report Issued To: Deceuninck North America, LLC

351 North Garver Road Monroe, Ohio 45050

2.0 Test Laboratory: Architectural Testing, Inc.

1140 Lincoln Avenue

Springdale, Pennsylvania 15144

724-275-7100

3.0 Project Summary:

3.1 Product Type: PVC Single Hung Window

3.2 Series/Model: 143.095 SH-016

3.3 Compliance Statement: Results obtained are tested values and were secured by using the designated test method(s). The specimens tested successfully met the performance requirements for the following ratings: Test Specimen #1: AAMA/WDMA/CSA 101/I.S.2/A440-05, H-C30 1422 x 2311 (56 x 91) rating. Test Specimen #2: AAMA/WDMA/CSA 101/I.S.2/A440-05, H-C50 1016 x 1600* (40 x 63*) rating.

General Note: An asterisk (*) next to the size designation indicates that the size tested for optional performance was smaller than the Gateway test size for the product type and class.

- **3.4 Test Dates**: 02/14/2012 02/16/2012
- **3.5 Test Record Retention End Date**: All test records for this report will be retained until March 22, 2016.
- **3.6 Test Location**: Deceuninck North America, LLC test facility in Monroe, Ohio. Calibration of test equipment was performed by Architectural Testing in accordance with AAMA 205-01 "In-Plant Testing Guidelines for Manufacturers and Independent Laboratories".
- **3.7 Test Sample Source**: The test specimens were provided by the client. Representative samples of the test specimen(s) will be retained by Architectural Testing for a minimum of four years from the test completion date.
- **3.8 Drawing Reference**: The test specimen drawings have been reviewed by Architectural Testing and are representative of the test specimen(s) reported herein. Test specimen construction was verified by Architectural Testing per the drawings located in Appendix B. Any deviations are documented herein or on the drawings.



Page 2 of 9

3.0 Project Summary: (Continued)

3.9 List of Official Observers:

<u>Name</u> <u>Company</u>

Dean Erbaugh Deceuninck North America, LLC

James Grippo Architectural Testing, Inc.

4.0 Test Specification:

AAMA/WDMA/CSA 101/I.S.2/A440-05, Standard/Specification for Windows, Doors, and Unit Skylights.

5.0 Test Specimen Description:

5.1 Product Sizes:

Test Specimen #1:

Overall Area:	Wi	dth	Height		
3.3 m ² (35.4 ft ²)	millimeters	inches	millimeters	inches	
Overall size	1422	56	2311	91	
Bottom sash size	1341	52-13/16	1132	44-9/16	
Screen size	1308	51-1/2	1106	43-9/16	

Test Specimen #2:

Overall Area:	Width		Height	
1.6 m ² (17.5 ft ²)	millimeters	inches	millimeters	inches
Overall size	1016	40	1600	63
Bottom sash size	935	36-13/16	766	30-9/16
Screen size	902	35-1/2	751	29-9/16



Page 3 of 9

5.0 Test Specimen Description: (Continued)

The following descriptions apply to all specimens.

5.2 Frame Construction:

Frame Member	Material	Description
Head, sill, and jambs	PVC	Extruded
Fixed meeting rail	PVC	Extruded

	Joinery Type	Detail
All corners	Mitered	Thermally welded, Each sill/jamb intersection was also fastened with one #8 x 1" long screw at the exterior side.
Fixed meeting rail	Coped and butted	Secured to the jambs using two composite shear blocks, one at each end. Each shear block was secured to the frame with two #8 x 3/4" long screws, and to the fixed rail reinforcement with one #8 x 2-1/2" long screw. Each intersection was sealed with a silicone sealant.

5.3 Sash Construction:

Sash Member	Material	Description
All rails and stiles	PVC	Extruded

	Joinery Type	Detail
All corners	Mitered	Thermally welded

5.4 Weatherstripping:

Description	Quantity	Location
0.187" backed with 0.290" high center fin pile	2 Rows	Stiles
0.187" backed with 0.290" high center fin pile	1 Row	Lock rail
0.325" diameter foam-filled vinyl bulb with flexible fin and offset base	1 Row	Bottom rail



Page 4 of 9

5.0 Test Specimen Description: (Continued)

5.5 Glazing: No conclusions of any kind regarding the adequacy or inadequacy of the glass in any glazed test specimen(s) can be made.

Glass Type	Spacer Type	Interior Lite	Exterior Lite	Glazing Method
3/4" IG	"U" shaped steel, single sealed	1/8" annealed	1/8" annealed	Set against a silicone sealant and secured with rigid vinyl glazing beads. The sash was glazed from the exterior and the fixed lite was glazed from the interior.

		Dayligh	Glass	
Location	Quantity	millimeters	inches	Bite
Specimen #1 sash	1	1278 x 1068	50-5/16 x 42-1/16	1/2"
Specimen #1 fixed lite	1	1295 x 1076	51 x 42-3/8	1/2"
Specimen #2 sash	1	870 x 713	34-1/4 x 28-1/16	1/2"
Specimen #2 fixed lite	1	892 x 721	35-1/8 x 28-3/8	1/2"

5.6 Drainage: A sloped sill was utilized

Drainage Method	Size	Quantity	Location
Weep notch	2' wide by leg height	4	Sill screen retainer legs, two at each end.
Weepslot	3/8" wide by 3/16" deep	4	Bottom rail glazing pocket through bottom surface, two at each end.
Weephole	3/16" diameter	4	Fixed meeting rail glazing pocket through bottom surface, two at each end.



Page 5 of 9

5.0 Test Specimen Description: (Continued)

5.7 Hardware:

Description	Quantity	Location
Metal cam lock with keeper	2	Lock rail with mating keeper on the fixed
(Vision #611/9331)	۷	meeting rail, one 6-1/2" from each end.
Block and tackle balance system with tilt locking shoe	2	One per jamb
Metal pivot bar	2	Bottom rail, one at each end
Plastic tilt latch	2	Lock rail, one at each end
Metal jamb support clip	2	One per jamb at the tilt latch of bottom sash. Each clip was secured with one #8 x 3/4" long screw.

5.8 Reinforcement:

Drawing Number	Location	Material
10300084	Fixed meeting rail	Extruded aluminum
10300082	All sash members	Extruded aluminum

5.9 Screen Construction:

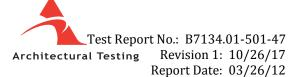
Frame Material	Corner Construction	Mesh Type	Mesh Attachment Method	
Roll-formed	Square-cut with plastic	Fiber	Flexible vinyl spline	
aluminum	corner keys	ribei	Plexible villyl spillie	

6.0 Installation:

Each specimen was installed into a Spruce-Pine-Fir wood buck. The rough opening allowed for a 3/6" shim space. The nail fin perimeter of the window was sealed with a sealant.

Location	Anchor Description	Anchor Location
Integral nail fin	#8 x 5/8" pan head fastener	Nominally spaced 12" on center, starting at each corner.





Page 6 of 9

7.0 Test Results: The temperature during testing was 19.4° C (67°F). The results are tabulated as follows:

Test Specimen #1:

Test Specimen #1:			
Title of Test	Results	Allowed	Note
	Initiate motion:		
	178 N (40 lbf)	Report Only	
Operating Force,	Maintain motion:		
per ASTM E 2068	155 N (35 lbf)	200 N (45 lbf) max.	
	Locks:		
	9 N (2 lbf)	100 N (22.5 lbf) max.	
Air Leakage,			
Infiltration per ASTM E 283	0.4 L/s/m ²	1.5 L/s/m ²	
at 75 Pa (1.57 psf)	(0.08cfm/ft^2)	$(0.3 \text{ cfm/ft}^2) \text{ max.}$	1
Water Penetration,			
per ASTM E 547	N/A	N/A	3
Uniform Load Deflection,			
per ASTM E 330			
taken at the fixed meeting rail			
+1440Pa (+30.08 psf)	17.8 mm (0.70")		
-1440 Pa (-30.08 psf)	17.8 mm (0.70")	Report Only	4, 6, 7
Uniform Load Structural,			
per ASTM E 330			
taken at the fixed meeting rail			
+2160 Pa (+45.11 psf)	1.3 mm (0.05")	3.8 mm (0.15") max.	
-2160 Pa (-45.11 psf)	0.8 mm (0.03")	3.8 mm (0.15") max.	5, 6
Forced Entry Resistance,			
per ASTM F 588,			
Type: A - Grade: 10	Pass	No entry	
Thermoplastic Corner Weld	Pass	Meets as stated	
Deglazing,			
per ASTM E 987			
Operating direction,			
320 N (72 lbf)	Pass	Meets as stated	
Remaining direction,			
230 N (52 lbf)	Pass	Meets as stated	
	Optional Performance		
Water Penetration,			
per ASTM E 547 at			
290 Pa (6.06 psf)	Pass	No leakage	2



Page 7 of 9

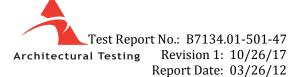
7.0 Test Results: (Continued)

Test Specimen #2:

1 est specimen #2.		1	1
Title of Test	Results	Allowed	Note
	Optional Performance		
Water Penetration,			
per ASTM E 547 at			
360 Pa (7.52 psf)	Pass	No leakage	2
Uniform Load Deflection,			
per ASTM E 330			
taken at the fixed meeting rail			
+2880 Pa (+60.15 psf)	5.8 mm (0.23")		
-2880 Pa (-60.15 psf)	5.8 mm (0.23")	Report Only	4, 6, 7
Uniform Load Structural,			
per ASTM E 330			
taken at the fixed meeting rail			
+4320 Pa (+90.23 psf)	0.8 mm (0.03")	2.8 mm (0.11") max.	
-4320 Pa (-90.23 psf)	0.8 mm (0.03")	2.8 mm (0.11") max.	5, 6

- Note 1: The tested specimen meets (or exceeds) the performance levels specified in AAMA/WDMA/CSA 101/I.S.2/A440 for air leakage resistance.
- Note 2: With and without insect screen.
- Note 3: The client opted to start at a pressure higher than the minimum required. Test results are reported under Optional Performance.
- Note 4: The deflections reported are not limited by AAMA/WDMA/CSA 101/I.S.2/A440 for this product designation. The deflection data is recorded in this report for special code compliance and information only.
- Note 5: Loads were held for 10 seconds.
- Note 6: Tape and film were used to seal against air leakage during structural testing. In our opinion, the tape and film did not influence the results of the test.
- Note 7: Loads were held for 52 seconds





Page 8 of 9

Architectural Testing will service this report for the entire test record retention period. Test records that are retained such as detailed drawings, datasheets, representative samples of test specimens, or other pertinent project documentation will be retained by Architectural Testing, Inc. for the entire test record retention period.

This report does not constitute certification of this product nor an opinion or endorsement by this laboratory. It is the exclusive property of the client so named herein and relates only to the specimen(s) tested. This report may not be reproduced, except in full, without the written approval of Architectural Testing, Inc.

For ARCHITECTURAL TESTING, Inc.		
James P. Grippo	Joseph E. Allison	
Technician	Laboratory Supervisor	

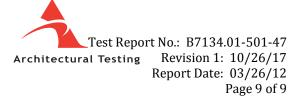
Attachments (pages): This report is complete only when all attachments listed are included.

Appendix-A: Alteration Addendum (1)

Appendix-B: Drawings (12)

This report produced from controlled document template ATI 00438, issued 01/31/12.

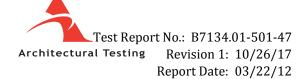




Revision Log

<u>Rev. #</u>	<u>Date</u>	Page(s)	Revision(s)
1	10/26/17	Cover Page	Corrected Summary of Results from A440-08 Rating to A440-05 Rating.





Appendix A

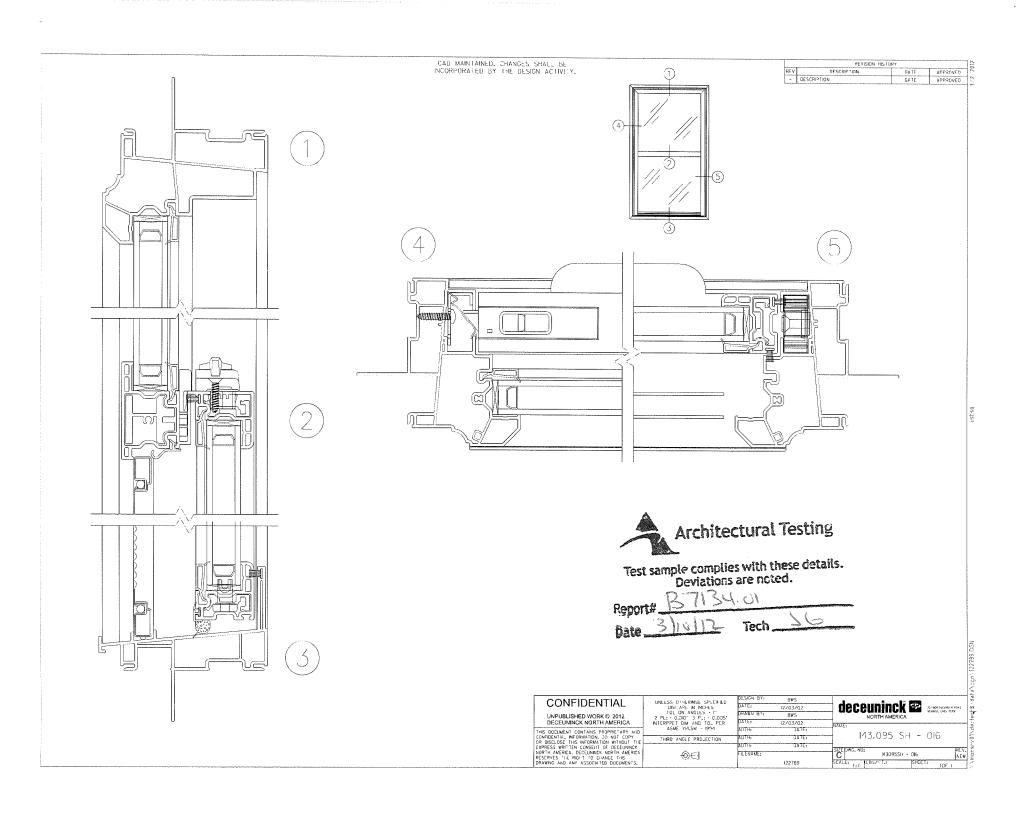
Alteration Addendum

Note: No alterations were required.



Appendix B

Drawings



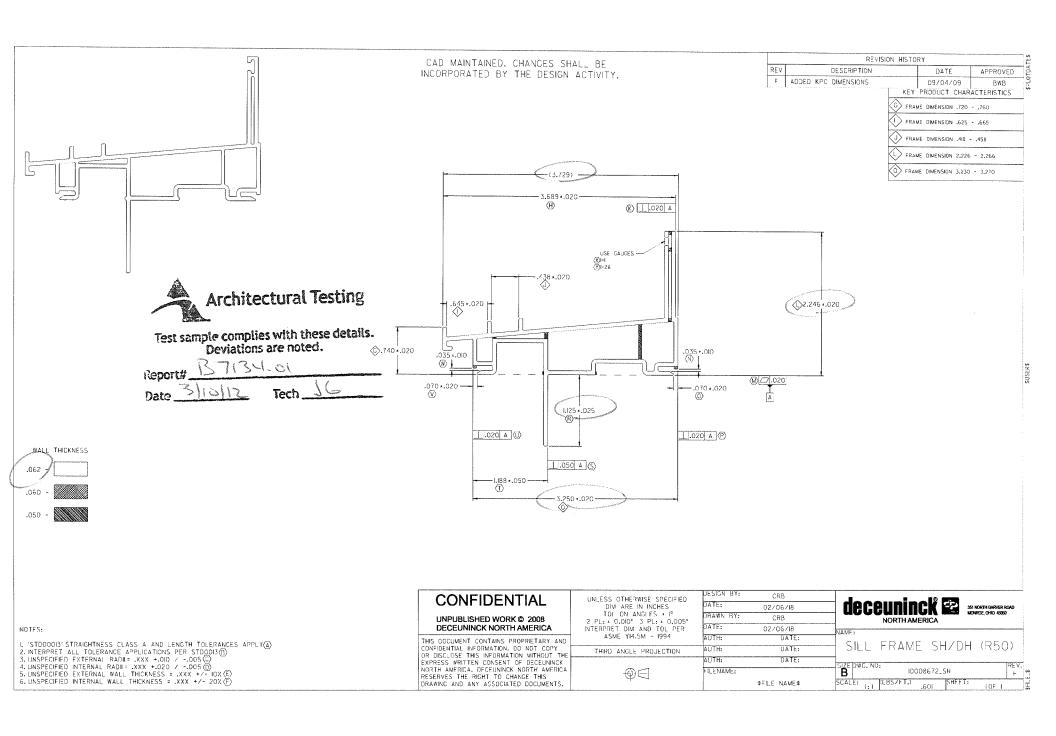


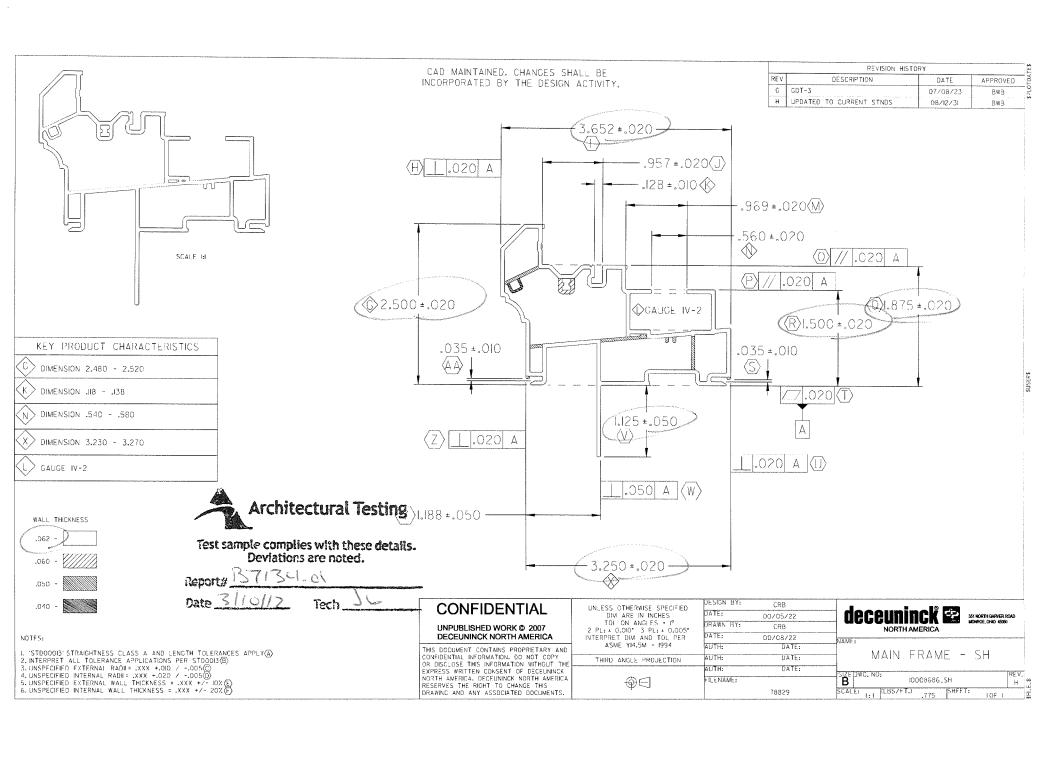
143 095	143.095 C rated SH			Test sample complies with these details. Deviations are noted. Report#_(いる)				deceuninck		
170.000	o rated ori	NO.		Date 3 10 12 Tech			\ : # ### #############################			
							Faster	ner		
				Material	Туре	Qty	Size	Length	Head	
				ex. Vinyl, Alum,	ex. Rivot /	Ī	ex. #4, #6,		ex. Pan, Flat,	
		Part No.	Vendor	Composite	Screw		#8, etc.		Oval, etc.	
Frame										
	Head	10008687	DNA	Vinyl						
	Frame Adapter - Head (if applicable)									
	Jamb	10008686	DNA	Vinyl						
	Sill	10008672	DNA	Vinyl						
	Meeting Rail	10008511	DNA	Vinyl						
	Meeting Rail Reinf	10300084	DNA	Alum						
	Meeting Rail Anchor	121	Lawrence	Composite						
	Balance Cover	10005104	DNA	Vinyl						
Sash										
	Lock Rail	10008845	DNA	Vinyl						
	Stiles	10008842	DNA	Vinyl			500			
	Sash Reinf	10300082	DNA	Alum						
	Glazing Bead	10005470	DNA	Vinyl						
	Interlock Glazing Bead (if applicable)									
	Applied Interlocks (if applicable)			***************************************						
Hardware										
	Glass Thickness	DS								
	Lock - Single or Multi	Multi								
	Keeper (if applicable)	8281	Vision		 					
	Lock		Truth	***************************************						
	Tilt Latch	78655	Ashland			1				
	Jamb Clips	CB970S	FOUR-Jaks	Gal. Steel	Screw	1 ea.	8	1-1/4"	Pan	
Reinforcement	(if applicable)	_				1	_			
	Frame	None								
	Rails	10300082	DNA	Alum						
	Stiles	10300082	DNA	Alum						
	Interlock Stiles									

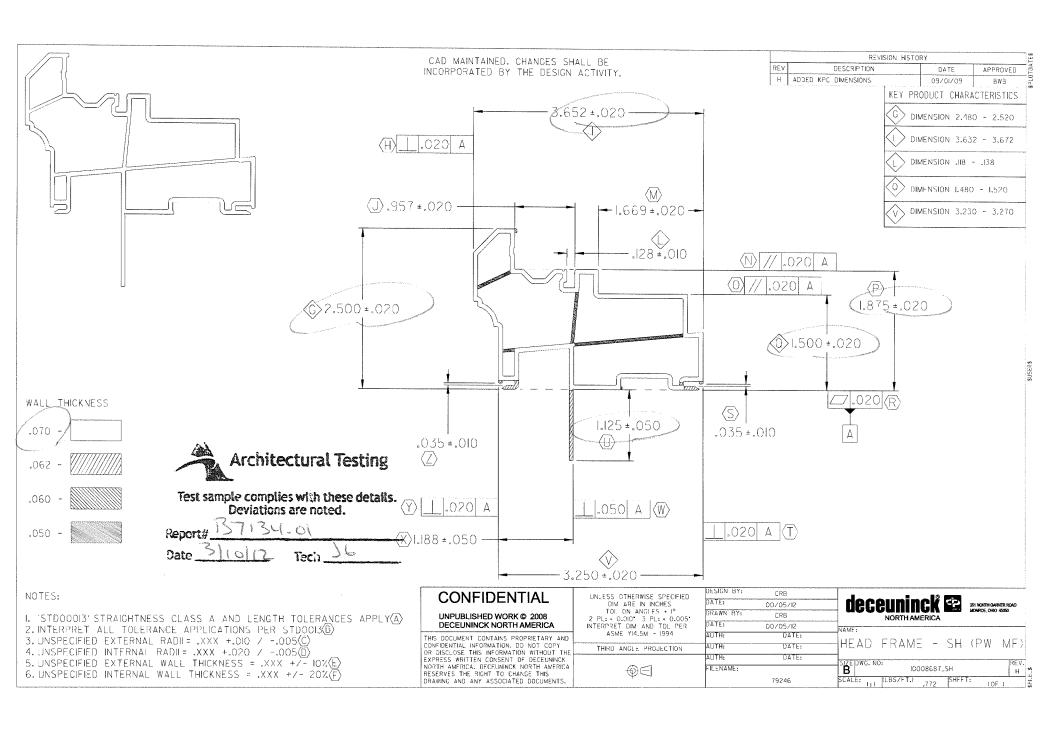
A print and CAD (dxf) drawing for any non-Deceuninck parts (i.e. glazing beads, reinforcements, bulb seals, balance covers, screen adapters, etc.), except glass and hardware components must be emailed along with a copy of this completed form to Deceuninck for the testing process to begin.

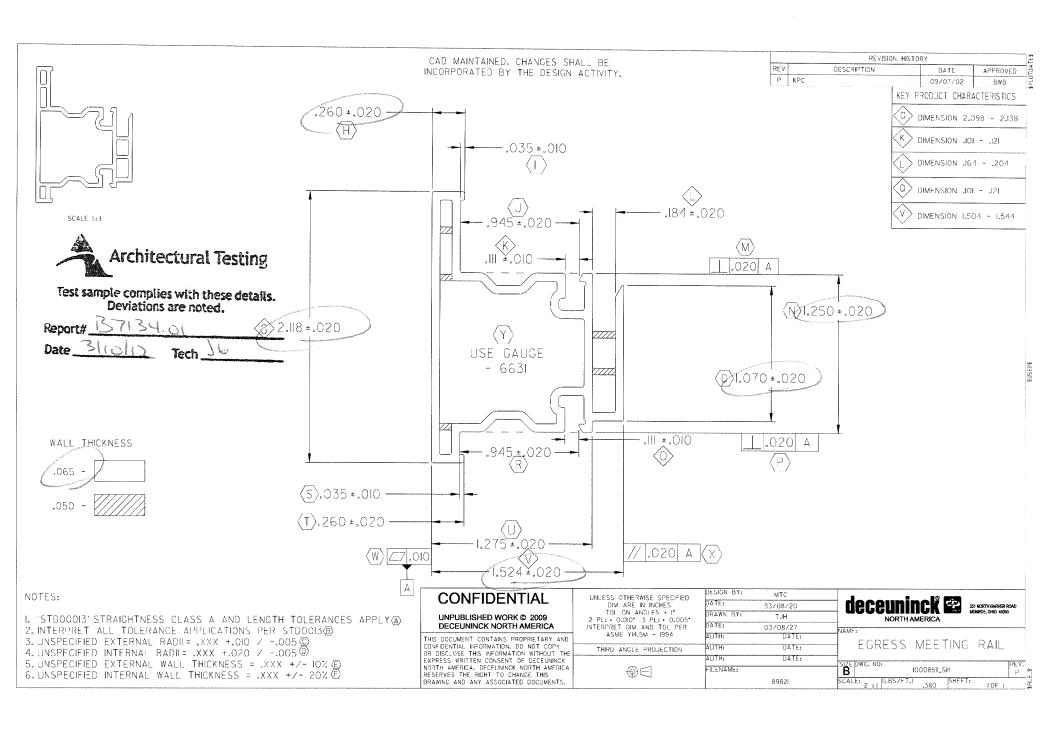
Confidential - Unpublished Work © 2012 - Deceuninck North America

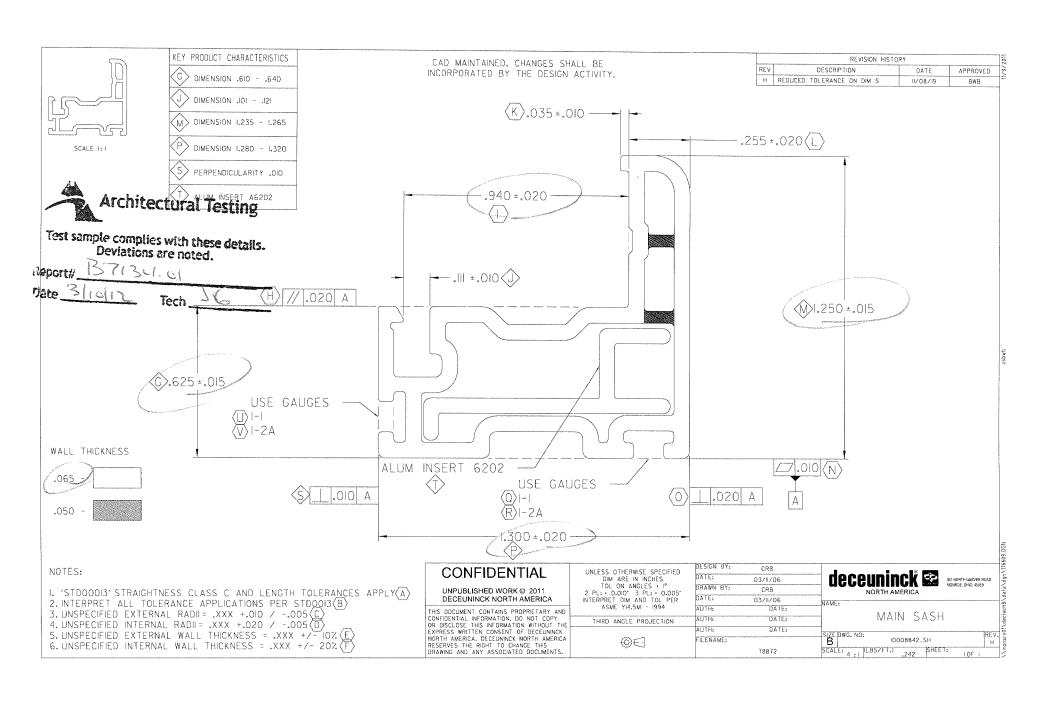
THIS DOCUMENT CONTAINS PROPRIETARY AND CONFIDENTIAL INFORMATION. DO NOT COPY OR DISCLOSE THIS INFORMATION WITHOUT THE EXPRESS WRITTEN CONSENT OF DECEUNINCK NORTH AMERICA. DECEUNINCK NORTH AMERICA RESERVES THE RIGHT TO CHANGE THIS DRAWING AND ANY ASSOCIATED DOCUMENTS.

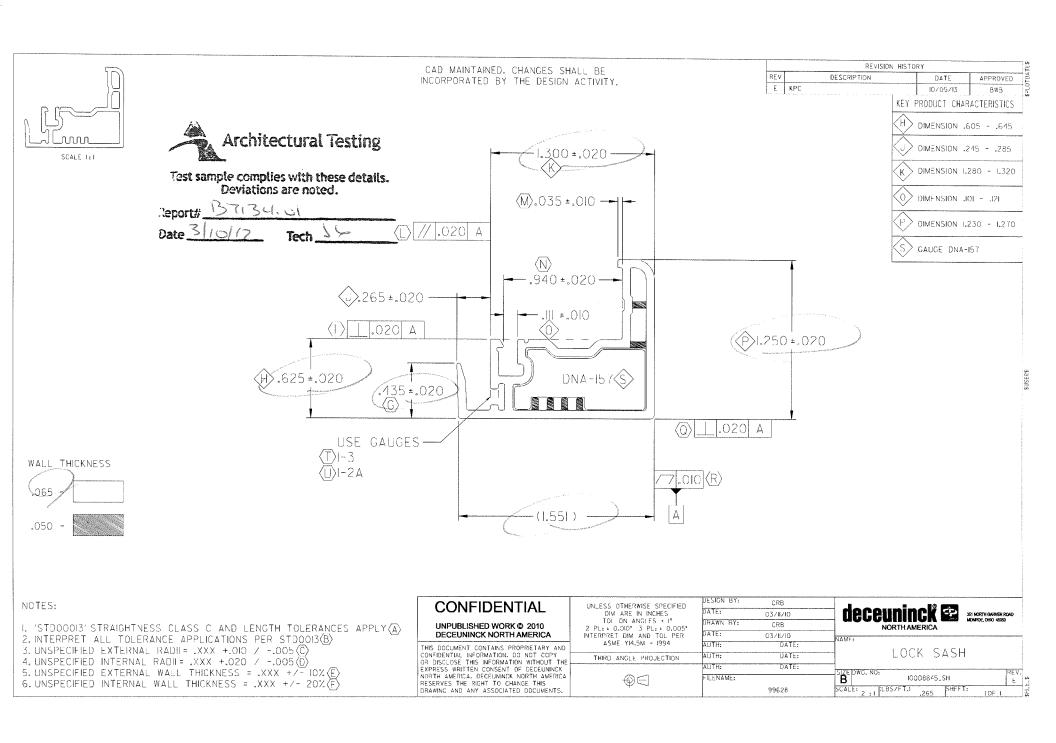


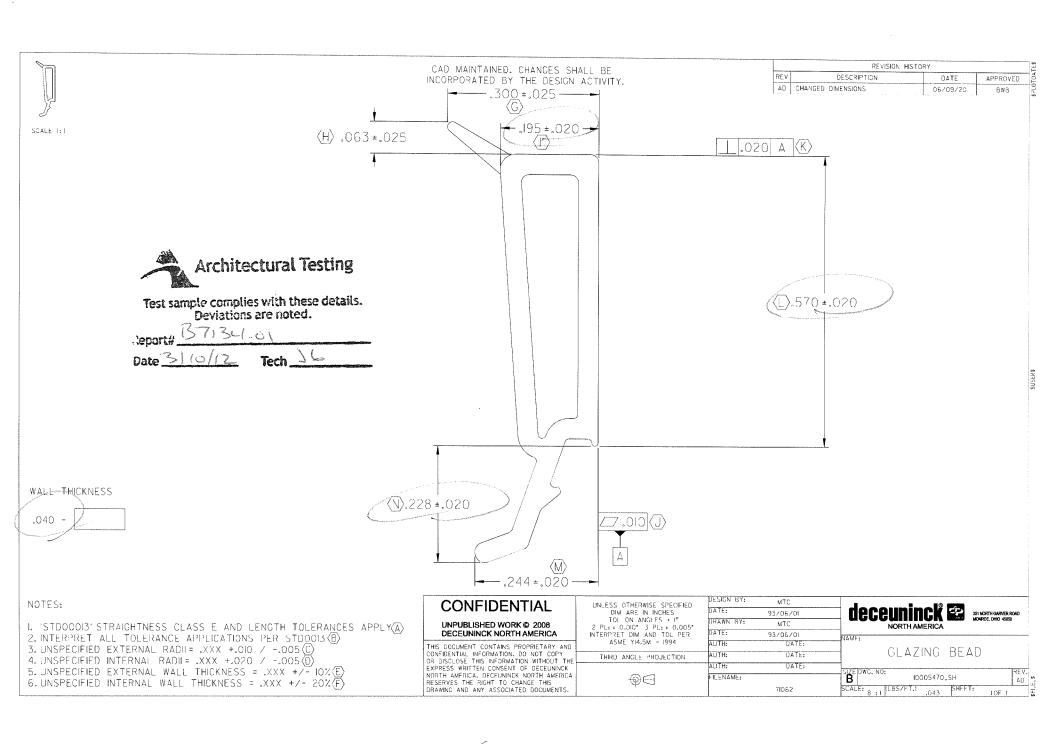


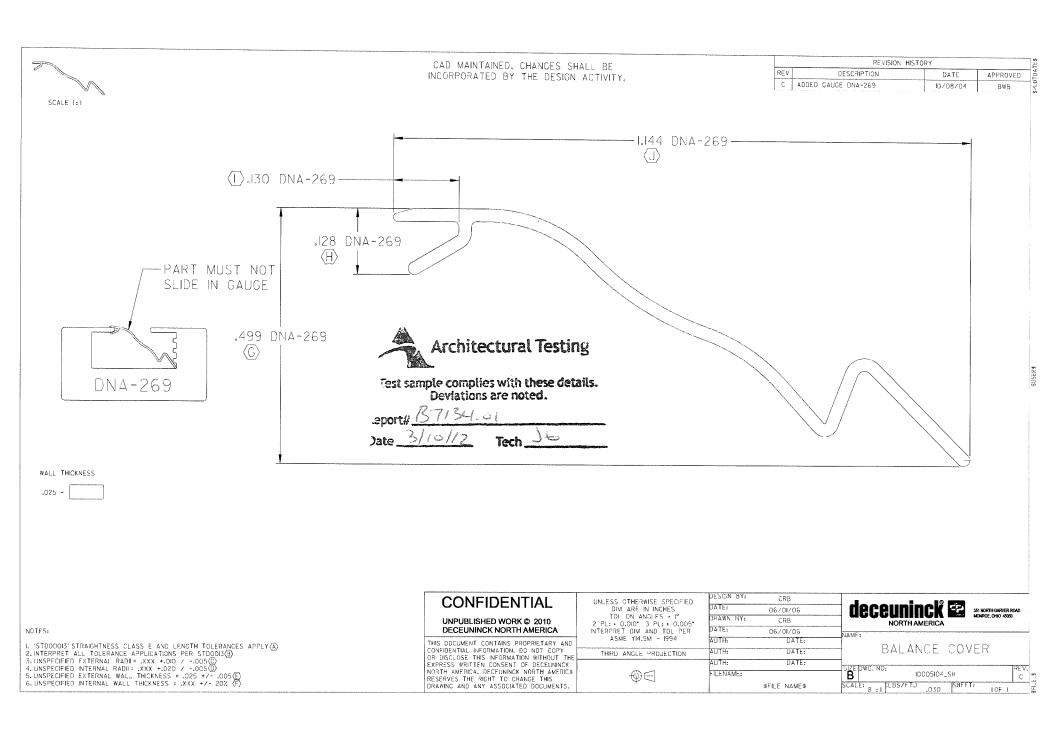


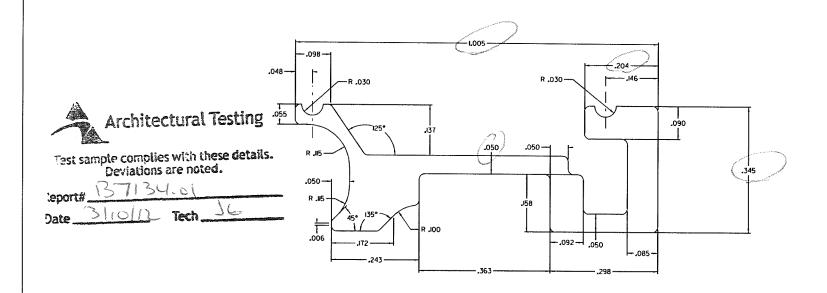




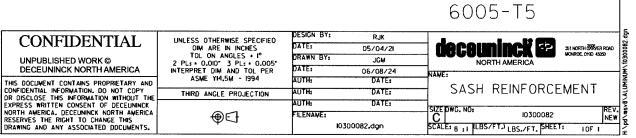




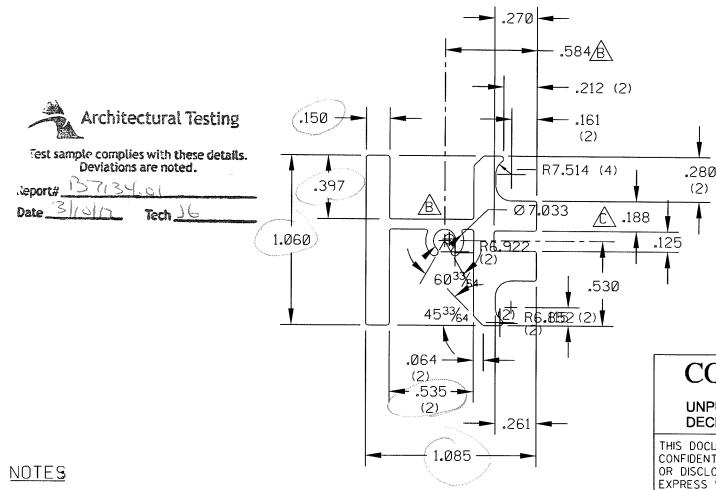




ALL UNSPECIFIED RADII EQUALS.015



10300084



CONFIDENTIAL

UNPUBLISHED WORK © 2006 DECEUNINCK NORTH AMERICA

THIS DOCUMENT CONTAINS PROPRIETARY AND CONFIDENTIAL INFORMATION. DO NOT COPY OR DISCLOSE THIS INFORMATION WITHOUT THE EXPRESS WRITTEN CONSENT OF DECEUNINCK NORTH AMERICA. DECEUNINCK NORTH AMERICA RESERVES THE RIGHT TO CHANGE THIS DRAWING AND ANY ASSOCIATED DOCUMENTS.

- 1. ALLOY/TEMPER 6005-T5, 6061-T6 or 6105-T5.
- 2. WALL THICKNESS UNLESS OTHERWISE SHOWN: .062".
- 3. NO EXPOSED SURFACES.
- 4. BREAK SHARP CORNERS Ø.Ø15R.
- 5. MOMENTS OF INERTIA: Ixx=.032; Iyy=.061.
- 6 \$ 1 NDICATES CENTROID LOCATION.

С	RJK		6-8-05	.188 WAS .223
В	RJK		5-18-05	MOVED SCREW BOSS FOR M.R. ATTACH. BRAC
Φ	RJK		5-3-05	GEN.REVISIONS TO INCREASE Y-Y MOMEN
REV	BY	APPV'D	DATE	CHANGE

Deceuning orth America/Oakland NJ

AREA = .442 PERIMETER = 6.9600L:

WT/FT = .530 FACTOR = 13 AA STD

FILENAME: Alum-5C 145093SH-Mtg. Rail DP50 Reba

BY RJK DATE 4-21-05 MAT'L NOTE 1 SCALE FULL

DNA IMPACT PROJECT 1030084